DIGITALES ARCHIV

ZBW - Leibniz-Informationszentrum Wirtschaft ZBW - Leibniz Information Centre for Economics

Abdul Rahim Ridzuan; Dash, Santanu Kumar; Porwal, Ashish et al.

Article

The green effect: exploring the impact of innovation and foreign direct investment on environmental quality in Malaysia

International Journal of Energy Economics and Policy

Provided in Cooperation with:

International Journal of Energy Economics and Policy (IJEEP)

Reference: Abdul Rahim Ridzuan/Dash, Santanu Kumar et. al. (2023). The green effect: exploring the impact of innovation and foreign direct investment on environmental quality in Malaysia. In: International Journal of Energy Economics and Policy 13 (5), S. 54 - 61. https://www.econjournals.com/index.php/ijeep/article/download/14585/7447/34166. doi:10.32479/ijeep.14585.

Terms of use:

This document may be saved and copied for your personal and

scholarly purposes. You are not to copy it for public or commercial

purposes, to exhibit the document in public, to perform, distribute

or otherwise use the document in public. If the document is made

usage rights as specified in the licence.

available under a Creative Commons Licence you may exercise further

This Version is available at: http://hdl.handle.net/11159/631297

Kontakt/Contact

ZBW - Leibniz-Informationszentrum Wirtschaft/Leibniz Information Centre for Economics Düsternbrooker Weg 120 24105 Kiel (Germany) E-Mail: rights[at]zbw.eu https://www.zbw.eu/econis-archiv/


Standard-Nutzungsbedingungen:

Dieses Dokument darf zu eigenen wissenschaftlichen Zwecken und zum Privatgebrauch gespeichert und kopiert werden. Sie dürfen dieses Dokument nicht für öffentliche oder kommerzielle Zwecke vervielfältigen, öffentlich ausstellen, aufführen, vertreiben oder anderweitig nutzen. Sofern für das Dokument eine Open-Content-Lizenz verwendet wurde, so gelten abweichend von diesen Nutzungsbedingungen die in der Lizenz gewährten Nutzungsrechte.



https://zbw.eu/econis-archiv/termsofuse





International Journal of Energy Economics and Policy

ISSN: 2146-4553

available at http: www.econjournals.com

International Journal of Energy Economics and Policy, 2023, 13(5), 54-61.



The Green Effect: Exploring the Impact of Innovation and Foreign Direct Investment on Environmental Quality in Malaysia

Abdul Rahim Ridzuan^{1,2*}, Santanu Kumar Dash³, Ashish Porwal⁴, Karambir Singh Dhayal⁵, Nur Hayati Abd Rahman⁶, Mohammed Omran^{7,8}

¹Faculty of Business and Management, Institute for Big Data Analytics and Artificial Intelligence (IBDAAI), Accounting Research Institute (ARI), and Institute for Research on Socio Economic Policy, Universiti Teknologi MARA, Malaysia, ²Centre for Economic Development and Policy (CEDP), Universiti Malaysia Sabah, Malaysia, ³TIFAC-CORE, Vellore Institute of Technology, Vellore, Tamil Nadu, India, ⁴Finance and Accounting, Institute of Law, Nirma University, Ahmedabad, Gujarat, India, ⁵Department of Economics and Finance, Birla Institute of Technology and Science Pilani, Rajasthan, India, ⁶Faculty of Business and Management, Universiti Teknologi MARA, Melaka Campus, Malaysia, ⁷Graduate School of Business, Arab Academy for Science and Technology, Alexandria, Egypt, ⁸Sonoco Visiting Fellow in International Business, Darla Moore School of Business, University of South Carolina, USA. *Email: Rahim670@uitm.edu.my

Received: 28 April 2023 **Accepted:** 18 August 2023 **DOI:** https://doi.org/10.32479/ijeep.14585

ABSTRACT

Do innovation and foreign direct investment (FDI) matter in greening the eco-system, and why not? They can lead to new technologies and knowledge, better efficient renewable energy, and reduced energy consumption; in turn this presumably reduces carbon emissions. In this study, we capture the short-and long-term impact of innovation and FDI, among other macro-variables, on the environmental quality in Malaysia using time series data over the period 1990-2020. Our empirical models find that both innovation and FDI have significant and positive impact on environmental quality in Malaysia, although it is only significant in the short-run for the first one, while significant in the long-run for the latter ones. The disappointing findings from our study is that both economic growth and urbanization show negative impact on environmental quality as CO₂ tends to increase with higher levels of GDP and urbanization. An important policy recommendation that we can draw from this paper is that Malaysian policy-makers should, and foremost, focus on designing growth and urbanization policies, regulations and procedures that are environmentally induced to achieve decoupling goal in its development path. We believe that attracting more focused FDI that supports clean and green economy, better innovations and policies to replace traditional energy with clean and renewable ones, could achieve decoupling goal that leads to a reduction in CO₂ emissions and improve environmental quality while keep growing in the world economy, including Malaysia.

Keywords: Carbon Emissions, Innovation, FDI, GDP, Environment, Malaysia

JEL Classifications: F43; F63; O11; O4; Q01; Q56

1. INTRODUCTION

The Malaysian government has been successful in attracting foreign direct investment (FDI) through policies and initiatives such as the Malaysia Investment Development Authority (MIDA), which promotes and facilitates FDI. Despite a decline in FDI inflows due to the COVID-19 pandemic, Malaysia remains an

attractive destination for foreign investors due to its strategic location, skilled workforce, and business-friendly environment. In terms of FDI inflows, Malaysia received US\$5.6 billion in 2020. The manufacturing and service sectors have been the key recipients of FDI, with multinational companies setting up facilities in the country. The Malaysian government has also continued to offer tax incentives, streamlined procedures for investment, and

This Journal is licensed under a Creative Commons Attribution 4.0 International License

improved infrastructure to encourage FDI (Ridzuan et al. 2018a). However, challenges remain in terms of reducing dependence on certain sectors, addressing concerns related to foreign ownership and control, and managing environmental and social impacts. Innovation plays a crucial role in Malaysia's economic development alongside FDI. By promoting innovation, Malaysia can attract more foreign investment in high-tech industries, which will help to reduce its dependence on certain sectors and diversify its economy. Therefore, the Malaysian government should also invest in research and development and provide support to local startups and SMEs to foster innovation and technological advancement in the country.

Foreign investment and innovation can both have significant impacts on the environment. While foreign investment can bring new technologies and knowledge that lead to more sustainable production practices, it can also result in increased environmental degradation if investors prioritize profits over environmental concerns. Thus, being one of the favored investment destinations among ASEAN countries, it is imperative to investigate the impact of FDI inflows on environmental quality in Malaysia. Similarly, innovation can lead to more sustainable practices, but its relationship with CO, emissions needs to be studied more comprehensively in the context of Malaysia. Host countries should enforce strict environmental regulations and standards and promote sustainable investment practices through incentives and collaboration with local communities and firms. The need to investigate the impact of FDI on environmental quality is also being addressed by recent researcher such as Ridzuan et al. (2017); Ridzuan et al. (2018b); Ridzuan et al. (2022); Pujiati et al. (2023); and Shaari et al. (2022);

In recent years, there has been an increased interest in investigating the relationship between innovation and CO, emissions, particularly in the context of various countries (Nikzad and Sedigh, 2017). However, limited attention has been paid to this relationship in the context of Malaysia. While previous studies have investigated the correlation between "green" patents and CO, emissions in various countries, they have primarily focused on a specific set of patents related to emissions capture, as demonstrated by Du et al. (2019) and Su and Moaniba (2017). In contrast, our study takes a more holistic approach by analyzing the relationship between all types of patents and CO, emissions in Malaysia, offering a more comprehensive understanding of the interplay between innovation and the environment in this specific context. We maintain that this approach can contribute significantly to the development of sustainable strategies and policies in Malaysia, which faces significant environmental challenges. The goal of this research is to investigate the impact of innovation, foreign direct investment and other potential macroeconomics variables that can influence the level of environmental quality in Malaysia. Using time series data over the period 1990-2020, we document that both innovation and FDI have significant and positive impact on environmental quality in Malaysia, although it is only significant in the short-run for the first one, while significant in the long-run for the latter ones. In contrast, our study shows that both economic growth and urbanization increase carbon emissions. We conclude by advising Malaysian policy-makers build their growth and environmental policies based on decoupling concept that leads to a reduction in CO₂ emissions and improve environmental quality while achieving economic growth.

The reminder of paper is organized as follows: In section two, we provide a comprehensive literature review, which serves as the foundation for the subsequent sections. Detailed research methodology is presented In section 3 along with data collection, analysis, and interpretation. We then present and discuss the results of the empirical models in Section four, and Section five concludes the paper with a summary of the key findings and relevant policy implications.

2. LITERATURE REVIEW

Malaysia happens to be one of the biggest and fastest-growing economy in the Southeast Asian region. The last few decades of the Malaysian Economy have seen large population growth coupled with Industrialization and urbanization, which has been continuously putting pressure on energy consumption. The resultant carbon emissions have been a cause of worry for policymakers.

In the recent past, numerous studies have been carried out to investigate the role of economic growth and carbon emissions. The role of economic growth (GDP) on carbon emissions has been discussed in detail for Malaysia by various studies (Ali et al., 2020; Awan et al., 2022; Azlina et al., 2014; Begum et al., 2015; 2020; Farabi et al., 2019; Gul et al., 2015; Heidari et al., 2015; Fong et al., 2008; Lau et al., 2014b; Loganathan et al., 2014; Raihan and Tuspekova, 2022; Saboori et al., 2012; Saidur et al., 2007; Zhu et al., 2016).

Similarly, the role of energy use, demand, and consumption (renewable vs. non-renewable energy) has been explored in many studies (Ali et al., 2020; Azlina et al., 2014; Begum et al., 2015; Chandran and Tang, 2013; Farabi et al., 2019; Gul et al., 2015; Fong et al., 2008; Raihan and Tuspekova, 2022; Saidur et al., 2007; Shahbaz et al., 2015; Sharif Hossain, 2011; Zhu et al., 2016).

The role of energy consumption in economic growth resulting in environmental degradation has been widely explored. Now, there has been a focus on the use of renewable energy for a clean environment.

Different studies have investigated how various factors can influence and impact carbon emissions. Many of them have either considered Malaysia in the region-specific studies like OECD, South Asian, Asian, ASEAN etc. Many other studies have selectively looked at Malaysia in isolation to analyse how the carbon emission is affected in presence of certain factors which either intensify it or help to reduce it. But there exist very few studies which have looked at most of the parameters like - the role of Economic Growth (GDP), Foreign Direct Investment (FDI), Trade openness (TO), Innovation (INV), Urbanization (URB), Renewable Energy (RE) on the carbon emissions for the developing country like Malaysia.

2.1. Parameters Affecting the CO, Emissions

2.1.1. Trade openness

Studies suggest mixed evidence and offer different views over role of trade openness and carbon emissions. Some scholars argue that more free trade agreements give rise to higher economic growth which result into high carbon emissions. While others opine that technology transfer can boost trade through cleaner technologies adoption and reduce carbon emissions (For example; Ertugrul et al., 2016; Lau et al., 2014a; Nurgazina et al., 2021; Ridzuan et al., 2018b; Shahbaz et al., 2015, 2016; Sharif Hossain, 2011; Sohag et al., 2015; Solarin and Shahbaz, 2015).

2.2. Urbanization

Industrialization gives rise to urbanization which creates a pressure on the urban areas through higher energy demand, transportation, industrial factory clusters, and poor urban dwellings which put pressure on the environment by use of more fossil fuels and higher carbon emissions (Awan et al., 2022; Bekhet and Othman, 2017; Ridzuan et al., 2018b; Shahbaz et al., 2015, 2016; Sharif Hossain, 2011; Udemba et al., 2022).

2.3. Innovation

Environmental innovations help in reducing the energy consumption through the use of cleaner technologies which further reduce carbon emissions. They can take place in form of renewable energy developments, energy efficient buildings and electric vehicles, deploying Carbon capture and storage (CCS) technologies for industrial clusters and power plants etc, which play crucial role in environmental quality preservation (Ali et al., 2016; Chen and Lee, 2020; Erdoğan et al., 2020; Raihan et al., 2022; Saudi et al., 2018; Suki et al., 2022; Zhang et al., 2017).

The table below (Table 1) presents some of those notable studies which has focused upon Malaysia.

3. METHODOLOGY

The functional form of the environmental quality model for Malaysia is obtained through the following general procedure:

$$CO2_t = f(GDP_t, FDI, TO_t, INV_t, URB_t, RE_t)$$
 (1)

Where

 $\mathrm{CO}_{\mathrm{2t}}$ represents environmental quality,

GDP, represents economic growth,

FDIt represent foreign direct investments inflows,

TOt represents trade openness,

LINV, represents innovation,

URB, represents urbanisation,

RE, represents renewable energy

The variables have been carefully selected based on the model introduced in the previous studies. However, to the best of our knowledge, the set of the variables as listed in equation 1 is being applied for the 1st time in the context of Malaysia.

To estimate the short-run and long-run elasticities, the variables in equation 1 are transformed into log-linear forms (LN). This transformation is known to produce consistent and reliable estimations, as stated by Shahbaz et al. (2010). Therefore, the log version of Equation 1 is obtained as follows:

$$LNCO2_{t} = \delta_{0} + \alpha_{1}LNGDP_{t} + \beta_{2}LNFDI_{t} + \sigma_{3}LNTO_{t} + \phi_{4}LNINV_{t} + \lambda_{5}LNURB_{t} + v_{6}LNRE_{t} + \mu_{t}$$
(2)

$$\begin{split} \Delta LNCO2_{t} &= \beta_{0} + \theta_{0}LNCO2_{t-1} + \theta_{1}LNGDP_{t-1} + \theta_{2}LNGDP^{2}_{t-1} + \\ &\quad \theta_{3}LNDI_{t-1} + \theta_{4}LNFDI_{t-1} + \theta_{5}LNENY_{t-1} + \theta_{6}LNTO_{t-1} \\ &\quad + \theta_{7}LNINF_{t-1} + \sum_{i=1}^{a} \beta_{i}\Delta LNCO2_{t-i} + \sum_{i=0}^{b} \gamma_{i}\Delta LNGDP_{t-i} \\ &\quad + \sum_{i=0}^{c} \delta_{i}\Delta LNGDP^{2}_{t-i} + \sum_{i=0}^{d} \lambda_{i}\Delta LNDI_{t-i} + \\ &\quad \sum_{i=0}^{e} \theta_{i}\Delta LNFDI_{t-i} + \sum_{i=0}^{f} \psi_{i}\Delta LNENY_{t-i} + \\ &\quad \sum_{i=0}^{g} \tau_{i}\Delta LNTO_{t-i} + \sum_{i=0}^{h} \theta_{i}\Delta LNINF_{t-i} + \upsilon_{t} \end{split} \tag{3}$$

The ARDL model based on the Unrestricted Error Correction Model (UECM) is stated below:

In Equation (3) above, the first difference operator (Δ) is used to capture the short-run effects, and ut represents the white-noise disturbance term. For the UECM model to be valid, its residuals should be serially uncorrelated, and the model should be stable. Diagnostic tests are used to validate these assumptions, as shown in the analysis section.

Table 1: Previous literature studies on Malaysia

140	Table 1. 110 (10 db) included buttles on 1. 1 day 5 dd					
No.	Authors	Variables	Methodology	Time period	Outcome	
1.	Raihan et al., 2022	CO ₂ , GDP, RE, TI	DOLS method	1990-2019	RE and TI reduces CO ₂	
2.	Suki et al., 2022	CO ₂ , ecological footprint. TI, RE	Bootstrap ARDL approach	1980-2018	Both RE and TI reduce CO,	
3.	Ali et al., 2016	EC, GDP, TI, M2	ARDL	1985 and 2012	TI has negative relationship on environment	
4.	Saudi et al., 2018	CO, RENE, ENC, Y and INO	ARDL	1980-2017	Both RE and TI reduce CO,	
5.	Ali, 2020	Population, GDP, Electricity Generation, Consumption And CO ₂	multiple regressions model	1970-2014	Population plays important role in CO ₂ emissions	
6.	Bekhet and Othman, 2018	CO ₂ , RE and GDP	VECM Granger causality	1971-2015	inverted N-shaped EKC hypothesis is confirmed	
7.	Awan et al., 2022	CO ₂ , urbanization and GDP	Quantile ARDL, KRLS	1965-2018	U-shape linkage between urbanization and the environment	

The final version of the model in Equation (3) can also be viewed as an autoregressive distributed lag (ARDL) model of order (a, b, c, d, e, f, g, h, i). The model suggests that environmental degradation (LNCO₂) is influenced by its past values and other disturbances or shocks.

The long-run elasticity can be calculated by dividing the coefficient of the one lagged explanatory variable (multiplied by a negative sign) by the coefficient of the one lagged dependent variable. The short-run effects are captured by the coefficients of the first differenced variables.

The null hypothesis of no co-integration in the long-run relationship is represented by:

 H_0 : $\theta_0 = \theta_1 = \theta_2 = \theta_3 = \theta_4 = \theta_5 = \theta_5 = \theta_6 = 0$ (there is no long-run relationship), is tested against the alternative of

 H_1 : $\theta_0 \neq \theta_1 \neq \theta_2 \neq \theta_3 \neq \theta_4 \neq \theta_5 \neq \theta_6 \neq \theta_7 \neq 0$ (there is a long-run relationship exists),

The F-test is a commonly used method to determine the existence of co-integration in the long-run relationship. If the calculated F-statistic is less than the critical value of the lower bound, the

Table 2: Sources of data

Variables	Description	Sources
LNCO,	CO ₂ emissions (metric tons per capita)	WDI
LNGDP	GDP per capita (constant 2015 US\$)	WDI
LNFDI	Foreign direct investment,	WDI
	net inflows (% of GDP)	
LNTO	Trade (% of GDP)	WDI
LNINV	Patent (Domestic+International/Population)	WDI
LNURB	Urbanization	WDI
LNRE	Renewable energy	WDI

WDI stands for World Development Indicator 2022

null hypothesis of no co-integration cannot be rejected. However, if the calculated F-statistic exceeds the critical value of the upper bound, at a minimum of 10% significance level, the null hypothesis of no co-integration is rejected.

This study utilized annual data from 1990 to 2020 (30 years) as the sample period, and Table 2 provides a summary of the data and its sources.

4. EMPIRICAL RESULTS AND DISCUSSION

In Table 3, the ADF and PP unit root tests were employed to assess the stationarity of all variables. The results indicate that, with the exception of $\rm LNCO_2$ and $\rm LNINV$, most variables are not significant at the given level. $\rm LNCO_2$ and $\rm LNINV$ are found to be stationary at the 1% significance level. All variables exhibit stationarity at the first difference level in both ADF and PP unit root tests, except for LNRE. Based on the results of these tests, it can be concluded that the data is a mix of stationary and non-stationary. These unit root tests provide support for conducting the cointegration analysis using ARDL estimation.

To confirm the existence of a long-run relationship in the ARDL model, an ARDL cointegration test based on F-statistic was conducted. As shown in Table 4, the bound test's F-statistic is 4.634, which is significant at the 1% level. This result confirms the presence of a long-run relationship in the model, and the null hypothesis is rejected in favor of the alternative hypothesis for the bound test.

The study's primary findings are presented in Table 4, which outlines the long-term elasticity of the proposed model's variables and their impact on environmental quality in Malaysia.

Table 3: Unit root test results

Variable	ADF unit root Ttst				
	Int	Intercept		Intercept+Trend	
	Level	1st Difference	Level	1st Difference	
LNCO,	-1.977 (0)	-5.847 (0)***	-3.474 (4)*	-5.832 (0)***	
LNGDP	-0.389(0)	-1.577(0)	-3.827 (0)***	-3.737 (0)**	
LNFDI	-1.900(0)	-2.854(3)	-4.860 (0)***	-4.784 (0)***	
LNTO	-1.552(0)	-2.068(1)	-5.508 (1)***	-5.758 (1)***	
LNINV	-2.712(0)*	-2.897(0)	-6.581 (0)***	-6.560 (0)***	
LNURB	-0.389(0)	-2.266(0)	-5.519 (0)***	-5.411 (0)***	
LNRE	-1.112(0)	-1.846(0)	-1.932(0)	-1.415(0)	

Variable	PP Unit root test			
	Intercept		Intercept+Trend	
	Level	1st Difference	Level	1st difference
LNCO,	-2.174 (7)	-4.590 (8)***	-9.519 (28)***	-12.576 (28)***
LNGDP	-0.389(0)	-1.774(1)	-3.740 (3)***	-3.643 (3)**
LNFDI	-2.095(2)	-2.172(1)	-4.860 (0)***	-4.784 (0)***
LNTO	-1.299(3)	-2.703(2)	-7.461 (0)***	-9.085 (4)***
LNINV	-2.603(3)	-2.857(1)	-6.881 (4)***	-7.034 (6)***
LNURB	-0.340(3)	-2.348(1)	-5.593 (4)***	-5.480 (4)***
LNRE	-1.177 (2)	-1.846 (0)	-1.939 (1)	-1.415 (0)

^{***, **} and * denote significance at 1%, 5% and 10%, respectively

The analysis revealed that LNGDP, LNFDI, and LNRE have a significant long-term impact on environmental quality, while LNTO, LNINV, and LNURB do not. The study finds that a 1% increase in LNGDP leads to a 1.81% increase in carbon emissions. This result aligns with previous studies conducted in Malaysia such as Ridzuan et al. (2019). Additionally, LNFDI and LNRE is found to have a negative relationship with LNCO₂, with a 1% increase in LNFDI and LNRE resulting in a reduction of carbon emissions by 0.216% and 0.207%, respectively. The study also reveals evidence supporting the Pollution Halo Hypothesis (PHH), which suggests that higher foreign investment could bring cleaner technologies to the host country, resulting in lower carbon emissions levels. Previous studies, such as Ridzuan et al. (2022) and Ridzuan et al. (2018), support this argument; in which the use of renewable energy, such as solar, hydro, and biomass, is found to decrease carbon emissions levels and align with the country's sustainable development goals. This finding is supported by previous studies, such as Voumik et al. (2023a; 2023b), Yusoff et al. (2023), Shaari et al. (2021), Borhan et al. (2021), and Kumaran et al. (2020).

The short-run elasticities of the model are presented in Table 5. The results show that LNGDP has a positive relationship with

Table 4: Bound test

Lag model: (2, 0, 2, 2, 1, 2, 2)				
F-statistic	4.634***	Upper bound		
Critical value	Lower bound			
10%	2.12	3.23		
5%	2.45	3.61		
1%	3.15	4.43		

^{***} denotes significance at 1%

LNCO₂ in the short run, and a 1% increase in LNGDP leads to a 1.399% increase in carbon emissions, which is slightly lower than the magnitude of the long-run elasticities. LNURB also exhibits a positive and significant relationship with LNCO₂. The increase in the rate of urbanization has led to the expansion of development areas through deforestation, resulting in higher environmental degradation. In contrast, LNTO and LNINV have a negative relationship with LNCO₂. A higher degree of trade liberalization and a larger number of patents representing the adoption of green technology can reduce carbon emissions by 0.149% and 1.242%, respectively. The error correction term (ECT) has a negative and significant relationship, indicating that all the variables tested in the model will converge in the long run. This is important because it suggests that the policy recommendations made in this study are practical and reliable.

After conducting the analysis, we perform various diagnostic tests to ensure the validity of the model's output. Table 7 confirms that the proposed model has no serial correlation, normality issue, or heteroscedasticity effect in disturbances. Furthermore, the model's specifications are well specified, as evidenced by the P-values of all tests being greater than the 10% significance level. Passing all diagnostic tests allows us to have greater confidence in the reliability of both the short and long-run elasticities estimated by the model.

To ensure the reliability of the model, CUSUM and CUSUMSQ tests were performed following the methodology proposed by Brown et al. (1975). Both the CUSUM and CUSUMSQ graphs confirm that the model is structurally stable at a 5% significance level. This is indicated by the blue line remaining between the two dotted red lines, which indicates that the parameters of the

Table 5: Long-run estimation results

Variable	Coefficient	Standard error	t-statistic	Prob
LNGDP	1.818141	0.707358	2.570328	0.0260
LNFDI	-0.216335	0.111958	-1.932291	0.0795
LNTO	0.003395	0.183739	0.018476	0.9856
LNINV	-0.058709	0.078988	-0.743265	0.4729
LNURB	0.935115	0.656466	1.424469	0.1821
LNRE	-0.207834	0.089782	-2.314876	0.0409
C	-13.840003	5.868812	-2.358229	0.0379

^{***, **} and * denote significance at 1%, 5% and 10%, respectively

Table 6: Short-run estimation results

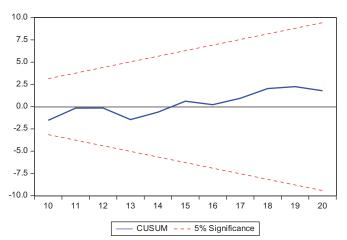
Variable	Coefficient	Standard error	t-Statistic	Probability
Δ LNCO ₂ -1	0.357457	0.155366	2.300743	0.0420
ΔLNGDP	1.399781	0.231041	6.058587	0.0001
Δ LNFDI	0.005314	0.020754	0.256071	0.8026
ΔLNFDI-1	0.092337	0.027382	3.372126	0.0062
ΔLΝΤΟ	-0.161583	0.069384	-2.328827	0.0400
ΔLNTO-1	0.149245	0.090921	1.641482	0.1290
Δ LNINV	-0.149940	0.052076	-2.879257	0.0150
ΔLNURB	1.242071	0.432171	2.874025	0.0151
ΔLNURB-1	0.585269	0.192663	3.037784	0.0113
Δ LNRE	0.043694	0.031210	1.399986	0.1891
ΔLNRE-1	-0.133865	0.097419	-1.374116	0.1968
ECT	-0.769897	0.247281	-3.113450	0.0099

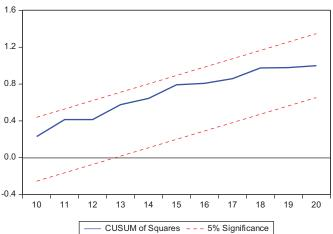
^{***, **} and * denote significance at 1%, 5% and 10%, respectively

Table 7: Diagnostic tests results

Test statistic	F-statistic	Probability
Breusch-Godfrey serial correlation LM	2.966	0.109
Ramsey reset stability	0.046	0.834
Heteroscedasticity	0.652	0.792
Jarque-Bera	1.7805	0.410

model are constant over time. Therefore, we can conclude that the model's goodness is ensured, and its results are reliable.





5. CONCLUDING REMARKS AND SOME POLICY IMPLICATIONS

It is argued that economic growth and urbanization could lead to higher greenhouse emissions. So how to achieve sustainable development goals and the 2015 Paris agreement target on climate change without ditching economic growth. In other words, can we reduce greenhouse emissions while keep growing? The matter of the fact is that linkage implies that efforts to deep greenhouse emission reductions will constrain economic growth; unless countries put in place right policies to target decoupling concept that implies a deep emission reduction is possibly achievable with little or neutral effect on economic growth.

In this study, we look at Malaysian experience in the past 30 years (1990-2020) to investigate the growth dynamics and to test the

short-and long-term impact of innovation and FDI, among other macro-variables, on the environmental quality in Malaysia. We first find that economic growth (in both short-and long-term) and urbanization (short-term) lead to higher carbon emissions in Malaysia. On average, one percent increases in economic growth leads to 1.4 and 1.8 increases in carbon emissions in short-and long-term; respectively. On the other hand, FDI and renewable energy are found to be positive and significant with carbon emissions in the long-term model, while innovation has significant positive impact on carbon emissions in the short-term. The policy implication from the findings is that Malaysia should encourage further FDI, Innovations, trade openness and research and development towards renewable energy. Policymakers should then change the growth dynamic and the eco-system to adopt decoupling concept toward achieving reduction in carbon emissions without negative impact on economic growth. For instance, other than tax incentives, subsidies and grants to spur growth of renewable energy sector, Malaysia can negotiate free trade agreements with countries that are leading with renewable energy technology, thus allowing for greater access to new technology and markets for renewable energy products. Besides, Malaysia's government could also establish innovation hubs that can attract high-end research and development centres to conduct research on renewable energy. It indirectly encourages more collaboration between industrial players, academics and government to exchange knowledge, ideas and technology. Furthermore, a favourable environment is a must to promote environmental sustainability that can spur economic growth in the long run. Malaysia can position itself as a leader in the renewable energy sector in ASEAN's continent if more investors in renewable energy sector prefer to invest in Malaysia due to favourable and less bureaucracy environment.

6. ACKNOWLEDGEMENT

This research paper is funded by Young Talent Researcher Grant -600-RMC/YTR/5/3 (003/2022), provided by Universiti Teknologi MARA, Malaysia.

REFERENCES

Ali, S.S.S., Razman, M.R., Awang, A. (2020), The nexus of population, GDP growth, electricity generation, electricity consumption and carbon emissions output in Malaysia. International Journal of Energy Economics and Policy, 10(3), 84-89.

Ali, W., Abdullah, A., Azam, M. (2016), The dynamic linkage between technological innovation and carbon dioxide emissions in Malaysia: An autoregressive distributed lagged bound approach. International Journal of Energy Economics and Policy, 6(3), 389-400.

Awan, A., Sadiq, M., Hassan, S.T., Khan, I., Khan, N.H. (2022), Combined nonlinear effects of urbanization and economic growth on CO₂ emissions in Malaysia. An application of QARDL and KRLS. Urban Climate, 46, 101342.

Azlina, A.A., Law, S.H., Nik Mustapha, N.H. (2014), Dynamic linkages among transport energy consumption, income and CO₂ emission in Malaysia. Energy Policy, 73, 598-606.

Begum, R.A., Sohag, K., Abdullah, S.M.S., Jaafar, M. (2015), CO₂ emissions, energy consumption, economic and population growth in Malaysia. Renewable and Sustainable Energy Reviews, 41, 594-601.

Bekhet, H.A., Othman, N.S. (2017), Impact of urbanization growth on

- Malaysia CO₂ emissions: Evidence from the dynamic relationship. Journal of Cleaner Production, 154, 374-388.
- Bekhet, H.A., Othman, N.S. (2018), The role of renewable energy to validate dynamic interaction between CO₂ emissions and GDP toward sustainable development in Malaysia. Energy Economics, 72, 47-61.
- Borhan, H., Ridzuan, A.R., Mat Saat, R., Subramaniam, G., Mohd Amin, S. (2021), Modelling the environmental kuznets curve of water pollution impact on economic growth in developing country. International Energy Economics and Policy, 11(5), 545-552.
- Chandran, V.G.R., Tang, C.F. (2013), The impacts of transport energy consumption, foreign direct investment and income on CO₂ emissions in ASEAN-5 economies. Renewable and Sustainable Energy Reviews, 24, 445-453.
- Chen, Y., Lee, C.C. (2020), Does technological innovation reduce CO₂ emissions? Cross-country evidence. Journal of Cleaner Production, 263, 121550.
- Du, K., Li, P., Yan, Z. (2019), Do green technology innovations contribute to carbon dioxide emission reduction? Empirical evidence from patent data. Technological Forecasting and Social Change, 146, 297-303.
- Erdoğan, S., Yıldırım, S., Yıldırım, D.Ç., Gedikli, A. (2020), The effects of innovation on sectoral carbon emissions: Evidence from G20 countries. Journal of Environmental Management, 267, 110637.
- Ertugrul, H.M., Cetin, M., Seker, F., Dogan, E. (2016), The impact of trade openness on global carbon dioxide emissions: Evidence from the top ten emitters among developing countries. Ecological Indicators, 67, 543-555.
- Faheem, M., Hussain, S., ArsalanTanveer, Safdar, N., Anwer, M.A. (2022), Does foreign direct investment asymmetrically affect the mitigation of environmental degradation in Malaysia? Environmental Science and Pollution Research, 29(5), 7393-7405.
- Farabi, A., Abdullah, A., Setianto, R.H. (2019), Energy consumption, carbon emissions and economic growth in Indonesia and Malaysia. International Journal of Energy Economics and Policy, 9(3), 338-345.
- Fong, W.K., Matsumoto, H., Ho, C.S., Lun, Y.F. (2008), Energy consumption and carbon dioxide emission considerations in the urban planning process in Malaysia. Planning Malaysia, 6, 99-128.
- Gul, S., Zou, X., Hassan, C.H., Azam, M., Zaman, K. (2015), Causal nexus between energy consumption and carbon dioxide emission for Malaysia using maximum entropy bootstrap approach. Environmental Science and Pollution Research, 22(24), 19773-19785.
- Heidari, H., Katircioğlu, S.T., Saeidpour, L. (2015), Economic growth, CO₂ emissions, and energy consumption in the five ASEAN countries. International Journal of Electrical Power and Energy Systems, 64, 785-791.
- Kumaran, V.V., Ridzuan, A.R., Khan, F.U., Abdullah, H., Mohamad, Z.Z. (2020), An empirical analysis of factors affecting on renewable energy consumption in selected ASEAN countries: Does quality of governance matters? International Journal of Energy Economics and Policy, 10(2), 48-56.
- Lau, L.S., Choong, C.K., Eng, Y.K. (2014a), Investigation of the environmental Kuznets curve for carbon emissions in Malaysia: Do foreign direct investment and trade matter? Energy Policy, 68, 490-497.
- Lau, L.S., Choong, C.K., Eng, Y.K. (2014b), Carbon dioxide emission, institutional quality, and economic growth: Empirical evidence in Malaysia. Renewable Energy, 68, 276-281.
- Loganathan, N., Shahbaz, M., Taha, R. (2014), The link between green taxation and economic growth on CO₂ emissions: Fresh evidence from Malaysia. Renewable and Sustainable Energy Reviews, 38, 1083-1091.
- Nikzad, R., Sedigh, G. (2017), Greenhouse gas emissions and green

- technologies in Canada. Environmental Development, 24, 99-108.
- Nurgazina, Z., Ullah, A., Ali, U., Koondhar, M.A., Lu, Q. (2021), The impact of economic growth, energy consumption, trade openness, and financial development on carbon emissions: Empirical evidence from Malaysia. Environmental Science and Pollution Research, 28(42), 60195-60208.
- Pujiati, A., Handayani, B.D., Yanto, H., Ridzuan, A.R., Borhan, H., Shaari, M.S. (2023), The detrimental effects of dirty energy, foreign investment and corruption, on environmental quality: New evidence from Indonesia. Frontier in Environmental Science, 10, 1074172.
- Raihan, A., Begum, R.A., Said, M.N.M., Pereira, J.J. (2022), Relationship between economic growth, renewable energy use, technological innovation, and carbon emission toward achieving Malaysia's Paris agreement. Environment Systems and Decisions, 42(4), 586-607.
- Raihan, A., Tuspekova, A. (2022), Toward a sustainable environment: Nexus between economic growth, renewable energy use, forested area, and carbon emissions in Malaysia. Resources, Conservation and Recycling Advances, 15, 200096.
- Ridzuan, A.R., Ismail, N.A., Che Hamat, A.F. (2017), Does foreign direct investment successfully lead to sustainable development in Singapore? Economies, 5(3), 29.
- Ridzuan, A.R., Ismail, N.A., Che Hamat, A.F. (2018), Foreign direct investment and trade openness: Do they lead to sustainable development in Malaysia? Journal of Sustainability Science and Management, 4, 79-97.
- Ridzuan, A.R., Kumaran, V.V., Fianto, B.A., Shaari, M.S., Esquivias, M.A., Albani, A. (2022), Reinvestigating the Presence of environmental Kuznets curve in Malaysia: The role of foreign direct investment. International Journal of Energy Economics and Policy, 12(5), 217-225.
- Ridzuan, A.R., Ismail, N.A., & Che Hamat, A.F. (2018a). Modeling macroeconomic determinants for foreign direct investment inflows in ASEAN-5 countries, International Journal of Economics and Management, 12(1), 147-165.
- Ridzuan, A.R., Ismail, N.A., & Che Hamat, A.F. (2018b). Foreign direct investment and trade openness: Do they lead to sustainable development in Malaysia? Journal of Sustainability Science and Management, 4, 79-97.
- Ridzuan, A.R., Sapuan, N.M., Rahman, N.H.A., Borhan, H., Othman, A. (2019), The impact of corruption on environmental quality in the developing countries of ASEAN-3 countries. International Journal of Energy Economics and Policy, 9(6), 469-478.
- Saboori, B., Sulaiman, J., Mohd, S. (2012), Economic growth and CO₂ emissions in Malaysia: A cointegration analysis of the Environmental Kuznets Curve. Energy Policy, 51, 184-191.
- Saidur, R., Masjuki, H.H., Jamaluddin, M.Y., Ahmed, S. (2007), Energy and associated greenhouse gas emissions from household appliances in Malaysia. Energy Policy, 35(3), 1648-1657.
- Saudi, M.H.M., Sinaga, O., Jabarullah, N.H. (2018), The role of renewable, non-renewable energy consumption and technology innovation in testing environmental Kuznets curve in Malaysia. International Journal of Energy Economics and Policy, 9(1), 299-307.
- Shaari, M.S., Abidin, M.Z., Ridzuan, A.R., Meo, M.S. (2021), The impacts of rural population growth, energy use and economic growth on CO₂ Emissions. International Journal of Energy Economics and Policy, 11(5), 553-561.
- Shaari, M.S., Lee, W.C., Ridzuan, A.R., Lau, E., Masnan, F. (2022), The impacts of energy consumption by sector and foreign direct investment on CO, emissions in Malaysia. Sustainability, 14, 16028.
- Shahbaz, M., Rahman, M.M. (2010). Foreign capital inflows-growth nexus and role of domestic financial sector: An ARDL co-integration approach for Pakistan. Journal of Economic Research, 15, 207-231.
- Shahbaz, M., Loganathan, N., Muzaffar, A.T., Ahmed, K., Ali Jabran, M.

- (2016), How urbanization affects CO₂ emissions in Malaysia? The application of STIRPAT model. Renewable and Sustainable Energy Reviews, 57, 83-93.
- Shahbaz, M., Loganathan, N., Sbia, R., Afza, T. (2015), The effect of urbanization, affluence and trade openness on energy consumption: A time series analysis in Malaysia. Renewable and Sustainable Energy Reviews, 47, 683-693.
- Sharif Hossain, M. (2011), Panel estimation for CO₂ emissions, energy consumption, economic growth, trade openness and urbanization of newly industrialized countries. Energy Policy, 39(11), 6991-6999.
- Sohag, K., Begum, R.A., Abdullah, S.M.S., Jaafar, M. (2015), Dynamics of energy use, technological innovation, economic growth and trade openness in Malaysia. Energy, 90, 1497-1507.
- Solarin, S.A., Shahbaz, M. (2015), Natural gas consumption and economic growth: The role of foreign direct investment, capital formation and trade openness in Malaysia. Renewable and Sustainable Energy Reviews, 42, 835-845.
- Su, H.N., Moaniba, I.M. (2017), Does innovation respond to climate change? Empirical evidence from patents and greenhouse gas emissions. Technological Forecasting and Social Change, 122, 49-62.
- Suki, N.M., Suki, N.M., Sharif, A., Afshan, S., Jermsittiparsert, K. (2022), The role of technology innovation and renewable energy in reducing environmental degradation in Malaysia: A step towards sustainable

- environment. Renewable Energy, 182, 245-253.
- Udemba, E.N., Philip, L.D., Emir, F. (2022), Performance and sustainability of environment under entrepreneurial activities, urbanization and renewable energy policies: A dual study of Malaysian climate goal. Renewable Energy, 189, 734-743.
- Voumik, L.C., Islam, M.A., Ray, S., Mohamed Yusoff, N.Y., Ridzuan, A.R. (2023b), CO₂ emissions from renewable and non-renewable electricity generation sources in the G7 countries: Static and dynamic panel assessment. Energies, 16, 1044.
- Voumik, L.C., Rahman, M.H., Nafi, S.M., Hossain, M.A., Ridzuan, A.R., Mohamed Yusoff, N.Y. (2023a), Modelling a sustainable, non-renewable, and renewable energy based on the EKC hypothesis for Africa's most popular tourist destination. Sustainability, 15, 4029.
- Yusoff, N.Y.M., Ridzuan, A.R., Soseco, T., Whajoedi, W., Narmaditya, B.S., Ann, L.C. (2023), Comprehensive outlook on macroeconomic determinants for renewable energy in Malaysia. Sustainability, 15, 3801
- Zhang, Y.J., Peng, Y.L., Ma, C.Q., Shen, B. (2017), Can environmental innovation facilitate carbon emissions reduction? Evidence from China. Energy Policy, 100, 18-28.
- Zhu, H., Duan, L., Guo, Y., Yu, K. (2016), The effects of FDI, economic growth and energy consumption on carbon emissions in ASEAN-5: Evidence from panel quantile regression. Economic Modelling, 58, 237-248.